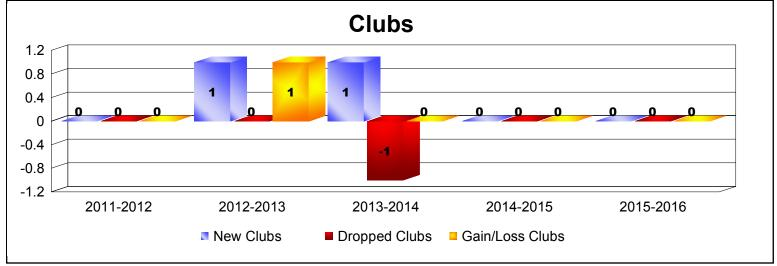
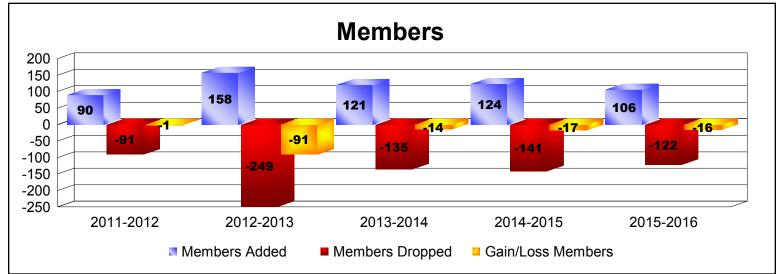
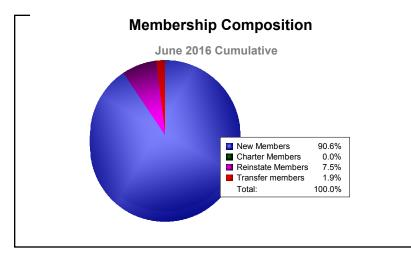
District 110CW

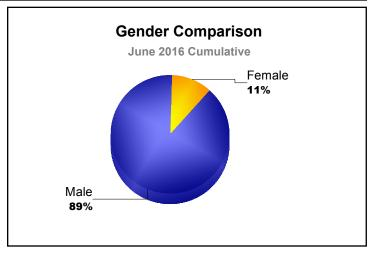
As of June 2016 Cumulative

Year	New Clubs	Dropped Clubs	Gain/ Loss Clubs	New Members	Charter Members	Reinstate Members	Transfer Members	Total Member Added	Total Members Dropped	Gain/ Loss Members
2011-2012	0	0	0	90	0	0	0	90	-91	-1
2012-2013	1	0	1	125	20	12	1	158	-249	-91
2013-2014	1	-1	0	90	21	7	3	121	-135	-14
2014-2015	0	0	0	112	0	10	2	124	-141	-17
2015-2016	0	0	0	96	0	8	2	106	-122	-16
Average	0	0	0	103	8	7	2	120	-148	-28









MBR0065 Page 1 of 1 9/15/2016 10:42:41AM